


# Outram Secondary School

# Joint Intake Exercise Administrative Briefing [School Website]


# Dear students,

You have worked hard to reach this stage. Let's celebrate your efforts!





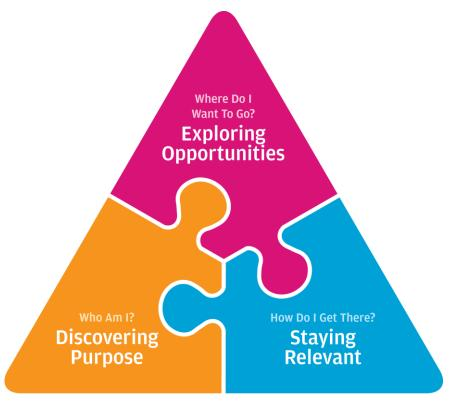
# Remember that while everyone's educational journey is different, we can each have a fulfilling outcome!



# Thinking about Your Next Step?

Consider these questions!

Where do I want to go?



Who am I?

How Do
I Get There?



#### **MySkillsFuture Student Portal**


A one-stop portal that empowers you to embark on a journey of self-discovery and make informed education and career choices.

Use the information and tools to explore various education and career pathways and take charge of your future.

Where can we find more information?









https://go.gov.sg/whats-next-nlevel

#### **Post-Secondary Education**

Learn more about the admission exercises and programmes



Learn more about the post-secondary education institutions



Explore different jobs and industries with On My Way (OMW). Find out if your career goal and educational pathway match your interests, values and ambitions. https://www.nyc.gov.sg/omw/home



#### **KNOW IT ALL**

provides consolidated information about different jobs and industries - key responsibilities, skills, career paths and more!



A Day in the Life of a Food **Technologist** 

#### **DAY IN THE LIFE**

takes you into the lives of different professionals and give you a glimpse of their jobs and what it entails through the medium of videos.



#### TASTER PROGRAMMES

are micro-experiences of different job roles that allow you to get a taste of working life and help you decide what to study to achieve your career aspirations!







# Concerned about your next steps?

# Stop

• Calm yourself down. Take a few deep breaths.

# Think

- Think through the different options that are available for you. Keep things in perspective.
- Remember that the N-Level is one part of your life journey and not the destination.

Do

- Approach a trusted adult and seek his/her help. Have a conversation with this person about what would be best for you.
- Make a decision and take action based on your options.

When you receive your results, you may experience a range of emotions.

Managing these emotions well will allow you to stay calm and make rational decisions.

# Reaching out for help is a sign of strength, not weakness.


If you have any questions about your options or are not coping well, do reach out to someone you trust and speak with them. It could be a parent/guardian, teacher, ECG Counsellor, School Counsellor or a friend that you can talk to.

Is there someone we can speak with?

# Support is readily available for you.

#### Reach out to an ECG Counsellor!

Who can we go to for ECG advice?



Make an appointment to speak with your ECG Counsellor in school.

#### OR

Make an ECG counselling appointment via the ECG Centre @ MOE (Grange Road) at

https://go.gov.sg/moe-ecg-centre



# Keep a lookout for some of these signs in your peers or in yourself

How can we support one another?



Increased irritability, restlessness, agitation, stress and anxiety

Sending or posting moody messages on social media

Talking about death or dying

Reacting differently or gradually losing interest in things they used to like

Eating more than usual or having a much reduced appetite

Sleep pattern changes with difficulty falling asleep or oversleeping

Slowing down of energy levels

If you notice any of these signs in yourself or your friends, have a chat with your school counsellor or teacher Or contact SOS 24-hour hotline at **1-767** or **1800-221-4444** 



R

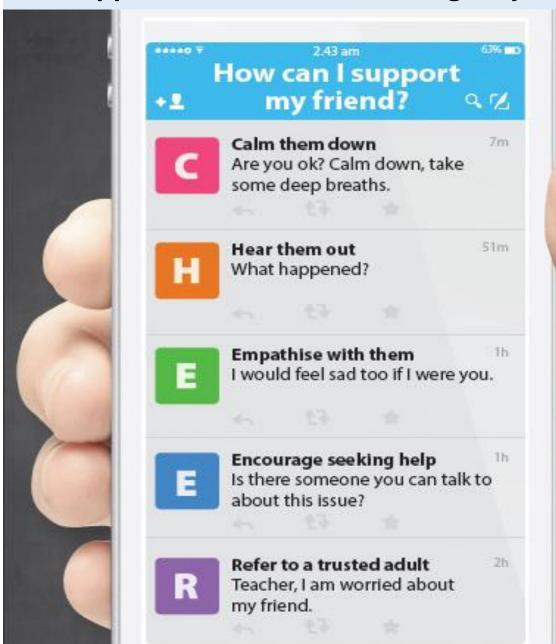


# Supporting Your Friend

We may each experience different emotions upon receiving the results. You can share your friends' joy by congratulating them or give words of encouragement to friends who may be disappointed with their results.



Keep a lookout for your friends in distress. You can support them in the following ways:



# Support is readily available for you.

There are other hotlines and chats available if you are more comfortable seeking help using these platforms. Scan the QR code below for a helpful resource.



**SOS** provides round-the-clock emotional support for those in distress, thinking of suicide or affected by suicide.

Call: 1767 Whatsapp: 9151 1767

(24-hour helpline) (24-hour Care Text)

#### **Community Health Assessment Team**

(CHAT) provides personalised and confidential mental health checks and consultation for youths. To speak with a youth support worker, you can:

Visit: CHAT Hub at \*SCAPE, #05-05

Call: **6493 6500/ 6501** 

Email: CHAT@mentalhealth.sg

mindline.sg is an online platform that provides tools, tips and resources to help you manage your health and wellbeing. Find out more at: www.mindline.sg



**TOUCHline** is a helpline to provide youths with emotional support and practical advice.

Call: 1800-377 2252

Monday- Friday (Excluding Public Holidays):

9am – 6pm

Carey is an online platform by Care Corner that provides free mental health check-ins with mental health professionals. Find out more at: https://carey.carecorner.org.sg/

eC2 is an e-Counselling Centre where you can talk to a trained counsellor about the issues you are facing, right where you are.

Chat with a counsellor at:

www.ec2.sg

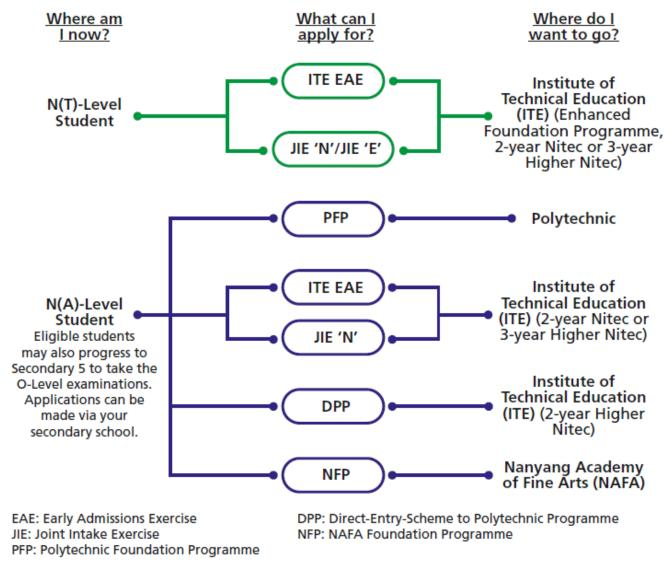
Monday – Friday (Excluding Public Holidays): 10am – 12pm & 2pm – 5pm



# The N-Level examination is not the destination.

It is part of your education journey.







https://www.moe.gov.sg/post-secondary/admissions

For more information on applying to these courses, you can visit

https://ite.edu.sg/admissions/traineeship

For the list of 3-year Higher Nitec courses, please visit <a href="https://www.ite.edu.sg/courses/full-time-courses/nitec-and-3-year-higher-nitec">https://www.ite.edu.sg/courses/full-time-courses/nitec-and-3-year-higher-nitec</a>

Selected Nitec and Higher Nitec courses are available in traineeship mode.

Source: A Guide to Post-Secondary Admissions Exercises

### **Important documents to receive:**

1. GCE 'N' Level Result Slip

2. GCE 'N' Level Certificate

3. Form N

## **Progression Pathways**

NFP	NAFA Foundation Programme	
Sec 5	Progression to O-level via Secondary 5	Normal (Academic) ONLY
PFP	Polytechnic Foundation Programme	Aggregate Type: ELMAB3
DPP	Higher Nitec <b>via DPP</b>	
JIE'N'	2-year Nitec & 3-year Higher Nitec	Normal (Academic)
Traineeship	Traineeship Scheme	& Normal (Technical)

Lifelong Learners Innovative Leaders Caring Contributors

#### Online Application (looks like this)

2-Year Nitec and 3-Year Higher Nitec Courses

3-Year Nitec Course with eNFP (for courses with 0, 1 pass)

- 1. Go to <a href="https://www.ite.edu.sg">https://www.ite.edu.sg</a>.
- 2. Click



icon.

3. Under JIE 'N', click Apply Now icon to link to the application website

Under JIE 'E', click Apply Now icon to link to the application website

- 4. For DPP, choose JIE 'H".
- 5. At the application website:
  - a) Enter NRIC / FIN and Date of Birth to start application. You may also apply using SingPass.
  - b) Upon completion of application, applicants will receive their web ID and password.

### Online Application (looks like this)



Lifelong Learners Innovative Leaders Caring Contributors

# Strategy to maximise your 12 JIE choices

Tip: Use the previous year's aggregate as a guide.

#### **Passion**

• 1<sup>st</sup> 4 choices

Choose courses
 you are most
 interested in, even
 if

net score > JIE score e.g. 14 > 11

#### **Practical**

Next 4 Choices

 Choose courses that are <u>related</u> / you have some interest in, with

net score  $\approx$  JIE score e.g.  $14 \approx 13 - 15$ 

#### **Prudent**

• Last 4 Choices

 To assure a place, choose courses you don't mind, with

net score < JIE score e.g. 14 < 19

# Use ALL 12 choices

"

If you don't choose a course you want, a course you don't want will choose you.



Do <u>NOT</u> leave any blank

#### Recap: choices in Mock JIE Worksheet

#### 2023 JOINT INTAKE EXERCISE WORKSHEET

This JIE worksheet is provided to assist you before you do your online course registration.

#### (A) Personal Particulars

Please fill in your personal particulars and update them as necessary in the online system.

NRIC/FIN	:	
Name	:	
Mobile Number*	:	
Contact Number	:	
Email Address*		

- \* Your posting result will be sent via SMS to a valid Singapore mobile number.
- Your JIE verification slip, which captures you submitted course preferences, will be sent to this email address.

#### (B) Course Preference

You are only allowed to specify courses that you are eligible for, up to a maximum of 12 courses.

You are strongly advised to make full use of the 12 choices, from all the possible options below:

- 1. Direct-Entry-Scheme to Polytechnic Programme (DPP)
- 2. Higher Nitec (3-year course)
- 3. Nitec (2-year course)
- Traineeship programme.

Please refer to your Form N and Information Booklet for course eligibility details.

Choice Order	Course Code	Aggregate Range
1 <sup>st</sup>		
2 <sup>nd</sup>		
3 <sup>rd</sup>		
4 <sup>th</sup>		
5 <sup>th</sup>		
6 <sup>th</sup>		

Order	Course Code	Range
7 <sup>th</sup>		
8 <sup>th</sup>		
9#		
10 <sup>th</sup>		
11 <sup>th</sup>		
12 <sup>th</sup>		

- √ 12 Options
- ✓ Do <u>NOT</u>

  apply for only one option.

### Recap: Use CourseFinder

#### CourseFinder

Explore courses based on aggregate type, score, type of institute and area of interest.

Select the institutions you want to explore:

INSTITUTE OF TECHNICAL EDUCATION

JUNIOR COLLEGES AND MILLENNIA INSTITUTE

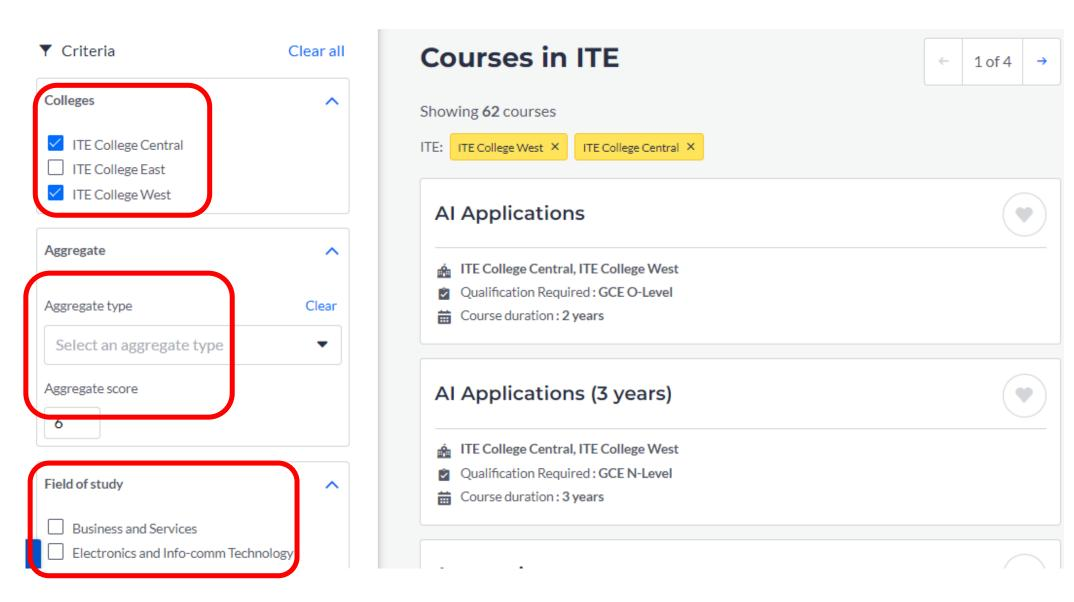
**POLYTECHNICS** 

**UNIVERSITIES** 

https://www.moe.gov.sg/coursefinder

Lifelong Learners Innovative Leaders Caring Contributors

#### Use filters to sort



25

# Checking of Posting Results / Accept Course Offer

- 1. Go to <a href="https://istudent.ite.edu.sg">https://istudent.ite.edu.sg</a>.
- 2. Enter web ID and password.
- 3. Click 'Self-Service' followed by 'Student Admission' followed by 'View Application Results' to view the application results and to accept course offer.

https://www.ite.edu.sg/docs/default-source/full-time-intake-pages-content/full-time-intake-exercises/jien/jien-2024-intake-application-schedule.pdf?sfvrsn=bf095bad\_2

#### **Key Dates for Jan 2024 Intake Exercise**

Pg	<u>6</u>	of
boc	kl	et

Key Activity	Period for 2-Year Nitec Courses and 3-Year Higher Nitec courses	Remarks book
1st Phase (Main Applic	cation Period)	
Application	18 Dec 2023 (2.30pm) to 21 Dec 2023 (5pm)	Apply through the Internet at <a href="https://www.ite.edu.sg">https://www.ite.edu.sg</a> with NRIC / FIN and Date of Birth. You may also apply using SingPass.
Release of Results	29 Dec 2023 at 9am	Check results at <a href="https://istudent.ite.edu.sg">https://istudent.ite.edu.sg</a> with web ID and password
Acceptance of Course Offer Period	29 Dec 2023 to 3 Jan 2024	Accept course offer at <a href="https://istudent.ite.edu.sg">https://istudent.ite.edu.sg</a> with web ID and password
2nd Phase (Appeal & L	_ate Application Period)	
Application	29 Dec 2023 to 3 Jan 2024	Apply through the Internet at <a href="https://istudent.ite.edu.sg">https://istudent.ite.edu.sg</a> with NRIC / FIN and Dat of Birth. You may also apply using SingPass.
Release of Results	5 Jan 2024 from 9am	Check results at <a href="https://istudent.ite.edu.sg">https://istudent.ite.edu.sg</a> with web ID and password
Acceptance of Course Offer Period	10 to 12 Jan 2024	Accept course offer at <a href="https://istudent.ite.edu.sg">https://istudent.ite.edu.sg</a> with web ID and password
3rd Phase (Final Appli	cation Period)	
Application	1 <sup>st</sup> Sub-Phase Application - 10 to 18 Jan 2024 2 <sup>nd</sup> Sub-Phase Application - 24 Jan to 7 Feb 2024	Apply through the Internet at <a href="https://istudent.ite.edu.sg">https://istudent.ite.edu.sg</a> with NRIC / FIN and Dat of Birth. You may also apply using SingPass.
Release of Results	1 <sup>st</sup> Sub-Phase - 24 Jan 2024 2 <sup>nd</sup> Sub-Phase - 14 Feb 2024	Check results at <a href="https://istudent.ite.edu.sg">https://istudent.ite.edu.sg</a> with web ID and password
Acceptance of Course Offer Period	After release of Sub-Phase results	Accept course offer at <a href="https://istudent.ite.edu.sg">https://istudent.ite.edu.sg</a> with web ID and password

Jan 2024 Intake Term Commencement Date: 8 Jan 2024

### ITE Application Details (JIE 'N'/'E'/'H'):

 Application starts today (18 Dec) at 2.30pm and closes on 21 Dec 5pm.

Important dates – Pg 6 of booklet.

- Release of Application Results 29 Dec.
- Check the results via the ITE application portal.
- Remember to log on to the ITE application portal between 29 Dec 2023 and 3 Jan 2024 to accept or reject the offer.

Lifelong Learners Caring Contributors Caring Contributors

Release of Application Results for <u>DPP - 22 Dec.</u>

- Check the results via the ITE application portal.
- Remember to log on to the ITE application portal between 22 - 27 Dec to accept or reject the offer.

Lifelong Learners Innovative Leaders Caring Contributors

## **Application Details (PFP):**

- Eligible candidates will receive a copy of Form P on the day of O Level Results Release in Jan 2024.
- Candidates interested in applying for the PFP should first report to their secondary schools in 2024 to start their Secondary 5 year, while awaiting notification of eligibility and confirmation of a place in the PFP.

#### Appeal for review of results:

- Appeal Fee per subject \$112.35 [PR & IS \$113.40]
- Candidates who do not have a strong ground for submitting an appeal are discouraged from doing so.
- The closing date for the application for appeal of results and the payment of appeal fees is 22 December 2023.
- Outcome of the appeal will be released by 2 Feb 2024.
- Check with Ms Cheong / Ms Tan.

## For students who have intentions to repeat:

 Please make an appointment to see the Vice- Principal Mrs Toh, by 20 Dec, 12pm.

Lifelong Learners Caring Contributors Innovative Leaders Caring Contributors

#### N LEVEL CERTIFICATE:

- Please check your Name for misspelling.
- An amendment fee of \$50 for any reprint of certificates.
- Please see Ms Cheong / Ms Tan for more details immediately.

Other useful info / resources		
ITE Hotline (for ITE admissions and courses)	1800 2222 111 training@ite.edu.sg	
ITE Admission Booklet 2024	https://www.ite.edu.sg/docs/default-source/admissions-docs/full-time/publications/admission-booklet/gce-n-admission-booklet-2024.pdf	
Information on NAFA Foundation Programme	https://go.gov.sg/applynafafp	
Information on Progression Opportunities (From Nitec Courses to Higher Nitec and Diploma Courses)	See ITE Course Booklet 2024 (pages 46 and 48)	
PFP courses (with ELMAB3 Range)	https://pfp.polytechnic.edu.sg/PFP/pfp_courses .html	

#### DIRECT-ENTRY-SCHEME TO POLYTECHNIC PROGRAMME (DPP)

5 Things You Need to Know

#### 1. What is the DPP?

- Prepares Sec 4N(A) students for progression into selected polytechnic diploma courses via a 2-year Higher Nitec programme at ITE, and a 10-week DPP preparatory course Serves as an alternative to Sec 5
- OPP students who meet the minimum qualifying GPA score are guaranteed a place in a polytechnic diploma course mapped to the Higher Nitec course. (Refer to https://www.ite.edu.sg/admissions/full-time-courses/highernitec-dpp for course mapping.)
- About 1,200 places offered across 18 Higher Nitec courses

#### 2. Am I eligible for DPP?

- ☐ Sec 4N(A) student who has sat for GCE N-Level exams in 2023
- ☐ Obtained ELMAB3 aggregate of 19 points or less (before deduction of CCA bonus points)
- ☐ Meet course-specific entry requirements
- If you can check all 3 boxes above, you're eligible!

(Note: Being eligible to apply does not guarantee you a place in a DPP Higher Nitec course.)

If you have offered GCE O-Level examination subjects in 2023, you may refer to this table for the equivalent grade to compute your ELMAB3 aggregate:

GCE O-Level Grade	Converted Grade
A1-B3	1
B4-C6	2
D7	3
E8	4

#### 3. How do I apply?

- Upon release of the GCE N-Level results, all DPP-eligible students may apply for DPP Higher Nitec courses via the ITE website (https://www.ite.edu.sg).
- You may select up to 12 course choices.
- Remember to provide updated contact details in your application so that ITE can contact you if necessary.

#### 4. How will I be informed of the outcome?

- You should check your DPP posting results online on the morning of the release of the DPP posting results.
- You will then have to indicate if you wish to accept/reject/appeal the offer.
- Your offer will be void if you do not accept the offer by the stipulated date. You will be required to continue with your classes in Sec 5 or with your Nitec course if your application via JIE 'N' is successful

#### 5. What happens next?

Upon accepting your DPP offer, you will attend a 10-week DPP preparatory programme starting from Jan 2024.

Release of Release of Release of DPP DPP Application Application Accept/Reject/ Release of GCE **DPP Posting** Application DPP Posting GCE N-Level Application for newly-Processing O-Level Results Appeal Processing Results Results eligible students

December 2023

January 2024

**Early February** 

2024

End of DPP

Admissions

Exercise

Results

More information can be found at: https://www.ite.edu.sq/admissions/full-time-courses/higher-nitec-dpp

Lifelong Learners Caring Contributors **Innovative Leaders** 

#### POLYTECHNIC FOUNDATION PROGRAMME (PFP)

Essential Things You Need to Know

#### 1. What is the PFP?

- A foundation year at the polytechnics that:
  - Prepares well-performing Sec 4N(A) students for entry into relevant polytechnic diploma courses
  - Serves as an alternative to Sec 5
- Conducted over two academic semesters at the polytechnics
- Students must pass all PFP modules in order to progress to their respective, pre-selected diploma courses.

#### 2. Am I Eligible for PFP 2024?

You are eligible for the PFP if you:

- Sat for GCE N-Level exams as a school candidate in
- ☐ Have obtained an ELMAB3 aggregate of 12 points or less (before deduction of CCA bonus points)
- ☐ Met subject-specific entry requirements as listed on the PFP portal

If you can check all 3 boxes above, you're eligible! (Note: Eligibility does not quarantee you a place in a PFP course)

If you had offered GCE O-Level examination subjects in 2023, you may refer to this table for the equivalent grade to compute your ELMAB3 aggregate:

GCE 'O' Level Grade	Converted Grade
A1-B3	1
B4-C6	2
D7	3
E8	4

#### 3. How do I Apply?

- O Upon release of the GCE O-Level results, all PFPeligible students will receive Form P containing a PFP PIN that allows them to apply for the PFP at this link.
- You may select up to five course choices.
- Remember to provide updated contact details in your application to allow the polytechnics to contact you if necessary.

(Note: You should continue to attend Sec 5 from 2 January 2024 while applying for PFP.)

#### 4. How Will I be Informed of the Outcome?

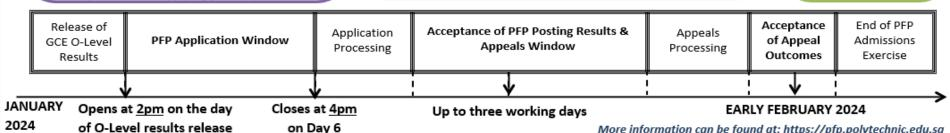
- You should log in to the PFP portal to check your application outcomes on the day of PFP posting results release.
- You will then have to indicate if you wish to accept/reject/appeal the offer.
- 1 If you do not select any option, your offer will become invalid and you will be required to continue with your classes in Sec 5/DPP.

(Note: If your appeal is successful, your original offer will be voided, regardless of whether you accept the new PFP offer.)

#### 5. What Happens Next?

- If you accept your offer, you will receive an enrolment package from the polytechnics in February/March 2024.
- The PFP year will start in April 2024.

More information can be found at: https://pfp.polytechnic.edu.sg



Caring Contributors Lifelong Learners **Innovative Leaders** 

# Kick start your journey with your ECG Counsellor

#### Mr Kenny, ECG Counsellor

- Book an appointment: <a href="https://go.gov.sg/bookmrkenny">https://go.gov.sg/bookmrkenny</a>
- Dates: Mondays and Tuesdays
- Venue: Library



# All the Best

# LABOR OMNIA VINCIT LABOUR CONQUERS ALL